

Brocade SLX 9140 Switch



HIGHLIGHTS

- Delivers agility at all layers of the data center stack
- Provides native 25 GbE server connectivity with flexible 25/40/100 GbE uplink options in a fixed 1U form factor
- Includes a programmable ASIC to accelerate adoption of new protocols and technologies
- Utilizes the Brocade SLX Insight Architecture and Visibility Services for flexible, real-time monitoring of virtualized, dynamic workloads to streamline troubleshooting
- Provides payload timestamping to more accurately set and measure performance SLAs
- Combines with the Brocade Workflow Composer network automation platform and Automation Suites to enable turnkey, cross-domain workflow automation for the entire network lifecycle

Next-Generation Programmable Leaf Switch

As data centers and cloud service providers embrace new high-performance servers that support higher workload densities, they increasingly need dense 25/100 GbE switches in leaf-and-spine topologies. The Brocade® SLX® 9140 Switch is designed to help organizations stay ahead of this application- and data-driven networking challenge with a broad choice of interface speeds to seamlessly evolve from existing 1/10/40 GbE to 25 and 100 GbE capabilities.

The Brocade SLX 9140 enables organizations to design networks that accommodate a variety of different applications and east-west traffic patterns. And with its high density, scale-out architecture and low power design, the Brocade SLX 9140 delivers a cost-effective solution that optimizes power, cooling, and data center space. With a rich set of Layer 2 and Layer 3 features and advanced visibility and automation capabilities, the Brocade SLX 9140 is built to address dynamic growth in virtual machines, distributed applications, and digital transformation.

Brocade SLX 9140 Overview

The Brocade SLX 9140 is a fixed 25/100 GbE top-of-rack leaf switch with 24 MB of packet buffer and an overall throughput of 1.8Tbps/1.2 Bpps non-blocking switching capacity. It offers forty-eight 25 GbE SFP-28 ports and six 100 GbE QSFP-28 ports.

SFP and QSFP ports offer a choice of speeds—including 100, 40, 25, 10, or 1 GbE—along with a wide choice of transceivers and cables. Ports can be mixed, offering flexible design options

to cost-effectively support demanding data center and cloud service provider environments. A programmable ASIC enables adoption of new protocols and technologies through an OS rather than a forklift upgrade. Payload timestamping improves the accuracy of performance SLA setting and measurement.

The Brocade SLX 9140 switch offers:

- SFP-28 ports that support 25, 10, and 1 GbE modes
- QSFP-28 ports that support 100/40 GbE or 4×10 GbE modes



Together with Brocade IP fabrics, the Brocade SLX 9140 and the SLX 9240 help transform data center networks by enabling cloud-based architectures that deliver new levels of scale, agility, and operational efficiency. These highly automated, software-driven, and programmable data center fabric design solutions support a wide range of network virtualization options and scale for data center environments ranging from tens to thousands of servers. Moreover, they make it easy for organizations to architect, automate, and integrate current and future data center technologies while they transition to a cloud model on their own timeframe and terms.

The Brocade SLX 9140 helps address the increasing agility and analytics needs of digital businesses with innovative network automation and visibility capabilities provided by Brocade Workflow Composer™ and the Brocade SLX Insight Architecture™.

High Availability and Reliability

The Brocade SLX 9140 delivers the high performance and reliability required by modern data centers. It is designed for high availability from both a software and hardware perspective. Key features include:

- A high-availability architecture with a clear separation between control plane and data plane
- Deep packet buffers and advanced QoS capabilities to streamline execution at high data rates even for bursty or longlived traffic flows

- Redundant power supplies and fan modules that minimize single points of failure
- · Active/Active Layer 2 multipathing
- 32-way ECMP routing for load balancing and redundancy
- BFD, OSPF3-NSR, and BGP4-GR

Modular Virtualized Operating System

The Brocade SLX 9140 runs Brocade SLX-OS, a fully virtualized Linux-based operating system that delivers process-level resiliency and fault isolation. Brocade SLX-OS supports advanced switching features and is highly programmable with support for REST API with the YANG data model, Python, and NETCONF—enabling full lifecycle automation with Brocade Workflow Composer. It is based on Ubuntu Linux, which offers all the open source advantages and access to commonly used Linux tools.

Brocade SLX-OS runs in a virtualized environment over a KVM hypervisor, with the operating system compartmentalized and abstracted from the underlying hardware. The core operating system functions for the Brocade SLX 9140 are hosted in the system VM.

This approach provides clean failure domain isolation for the switch operating system while leveraging the x86 ecosystem—thereby removing single-vendor lock-in for system tools development and delivery. In addition, it supports a guest VM, which is an open KVM environment for running

third-party and customized monitoring, troubleshooting, and analytics applications.

Embedded Network Visibility

The Brocade SLX Insight Architecture and Brocade SLX Visibility Services deliver a new approach to network monitoring and troubleshooting that makes it faster, easier, and more cost-effective to obtain the comprehensive, real-time visibility needed for network operations and automation. This innovative approach provides comprehensive visibility from the network to the workload, and triggers action on the network. These actions can address end-user application or service needs, and provide context-rich data for additional analysis, automation and reporting. For details, read Visibility in the Modern Data Center with Brocade Switches and Routers.

Brocade SLX Insight Architecture

The Brocade SLX Insight Architecture provides a unique, pervasive visibility architecture leveraging an innovative combination of Brocade SLX-OS software and Brocade SLX hardware features to provide unparalleled visibility into the network without impacting normal network operation or performance.

This flexible and open solution enables organizations to deploy their choice of third-party or customized monitoring and troubleshooting tools directly in the network—providing real-time visibility to meet specific business and operational needs across the network. This enables organizations to improve service and application assurance, as well as dramatically reduce operational impact and cost.

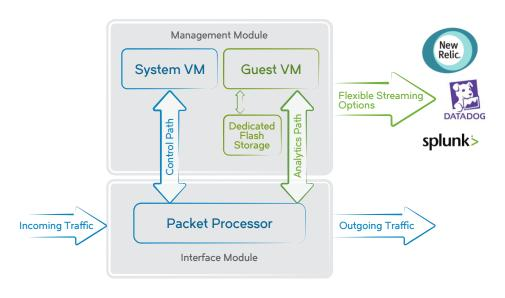


Figure 1: The Brocade SLX Insight Architecture.

As seen in Figure 1, the key components of the Brocade SLX Insight Architecture include:

- Guest VM: The Brocade SLX Insight
 Architecture provides an open KVM
 environment that runs third-party
 applications and customized monitoring,
 troubleshooting, and analytics tools.
 Enabled by Brocade SLX-OS, this
 preconfigured guest VM is provided
 on the local CPU of each Brocade
 SLX 9140 to host third-party network
 operations and analytics applications on
 every switch, extending visibility to the
 entire network.
- Dedicated Analytics Path: The Brocade SLX Insight Architecture provides an innovative internal analytics path between the packet processor on the Brocade SLX 9140 and the Brocade SLX Insight Architecture open KVM

environment running on the local CPU. This enables applications running in the open KVM environment to extract data without disrupting the forwarding or control plane traffic on the switch.

- Flexible Streaming: The Brocade SLX Insight Architecture provides API streaming, enabling captured data to be delivered to analytics applications off the platform for additional analysis, visualization and reporting, or logging and archiving.
- Dedicated Analytics Storage:
 The Brocade SLX 9140 provides
 128 GB of on-device storage dedicated to visibility applications running in the guest VM, providing real-time data capture for fast and easy access.

Brocade SLX Visibility Services

As network complexity increases, isolated data points at the physical or virtual network layer give little guidance into the criticality of an issue. For example, bursty storage backup traffic slowing down an internal Web site is a lower priority than a slowdown for a revenue-generating application. Network administrators need workload context across the network to ensure the appropriate action is taken in each case.

Brocade SLX Visibility Services help simplify network operations with embedded visibility from the physical network to application workloads. By combining physical and virtual network traffic data with overlay and workload information across multiple network layers, this solution enables diverse, rule-based actions to maintain performance and mitigate risk. Other key functions include:

- Pervasive visibility at scale across the network for seamless support of highly distributed multitier application workloads
- Rich multilayer classification (such as IP and MAC addresses, port numbers, VNIs) and workload matching with network-wide scale
- Automated application of rule-based actions (such as count, drop, mirror, sFlow) to incoming network traffic
- Further actions outside the switch, including pushing context-rich data to the Brocade SLX Insight Architecture, Brocade Workflow Composer, and third-party analytics and monitoring applications

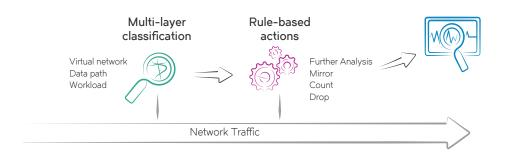


Figure 2: Brocade SLX Visibility Services

Brocade Visibility Services are embedded into Brocade SLX switches, reducing the operational complexity of managing network visibility at scale (see Figure 2).

VXLAN RIOT-Ready Hardware

The VXLAN Routing Into and Out of Tunnels (RIOT) capability enables intercommunication between data center workloads located across broadcast domains in different subnets. Many switching platforms require two or even three passes through the ASIC for RIOT functionality—either for route and encapsulation; route and decapsulation; or decapsulation, route, and encapsulation. They also tend to unnecessarily waste Ethernet ports for loopback. Ethernet LoopBack LAG (ELBL) is required for RIOT functionality, which reduces the number of available front panel ports on the switch, and each extra pass creates added latency to the RIOT function.

The Brocade SLX 9140 hardware supports RIOT, providing a flexible application deployment architecture

for new and legacy multitier application workloads. With the Brocade SLX 9140, all RIOT functions—including decapsulation, route, and encapsulation—require only one pass through the ASIC. This maintains efficiency of front panel port availability and reduces latency for RIOT.

Cross-Domain Automation for IT Operations

To unleash new levels of business innovation and competitive advantage, many organizations are embracing digital transformation. Their success depends on building an agile business and, in the digital era, IT agility is achievable only with centralized, cross-domain automation.

Brocade SLX 9140 leverages Brocade Workflow Composer, powered by StackStorm. Its nearly 2,000 pre-built points of integration, DevOps-inspired, event-driven automation platform enables cross-domain workflows and straightforward integration with disparate IT technologies, platforms, and policies to provide split-second, reliable execution

of service provisioning and remediation. Brocade Workflow Composer Automation Suites are specifically designed to speed up time-to-value by providing complete network lifecycle automation. For more details, read the *Brocade Workflow Composer Automation Platform At A Glance*.

DEVOPS-INSPIRED AUTOMATION

Streamline end-to-end IT operations and increase IT agility with event-driven, cross-domain automation.

Brocade SLX 9140 and Brocade Workflow Composer

The Brocade SLX 9140, combined with Brocade Workflow Composer and the Brocade Workflow Composer Automation Suites, delivers automation for provisioning, validation, troubleshooting, and remediation of network services:

- Unleash IT agility by eliminating cross-domain service provisioning, troubleshooting, and remediation delays
- Accelerate time-to-value and timeto-resolution with automation suites designed, built, and tested for Brocade networks; easily customizable as skills and requirements change
- Leverage the power of DevOps methodologies and popular open source technologies that embrace industry best practices and a thriving technical community for peer collaboration and innovation
- Increase agility beyond Day 0 by automating the entire network lifecycle provisioning, validation, troubleshooting, and remediation of Brocade network infrastructure

Speed Up Time to Value with Turnkey Automation Suites

As organizations address the primary barrier to IT agility—the network—they need automation that is easy to deploy by operators with limited skills, that delivers value immediately, and that provides more than Day O provisioning. Brocade Workflow Composer Automation Suites (Figure 3) provide turnkey, customizable network automation for out-of-box functionality that delivers immediate value to the business while the workflows provide automation for the entire lifecycle: provisioning, validation, troubleshooting, and remediation. As a result, IT organizations can adopt automation at their own pace, deploy services, resolve issues faster, and eliminate a barrier to IT agility. For details, read the Brocade Workflow Composer Automation Suites At A Glance.

Brocade Global Services

Brocade Global Services has the expertise to help organizations build scalable, efficient cloud infrastructures. Leveraging 20 years of expertise in storage, networking, and virtualization, Brocade Global Services delivers world-class professional services, technical support, and education services, enabling organizations to maximize their Brocade investments, accelerate new technology deployments, and optimize the performance of networking infrastructures.

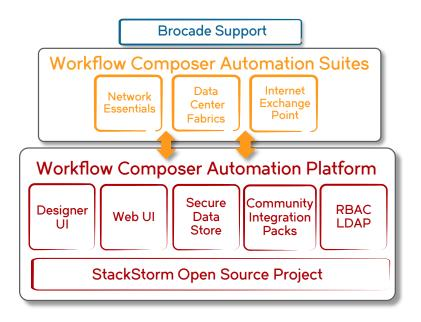


Figure 3: The Brocade Workflow Composer Automation Suite architecture.

Affordable Acquisition Options

Successful network deployments drive business forward, providing technical and financial agility. Brocade offers the broadest financing models, from traditional leasing to Brocade Network Subscription. Network-as-a-Service allows organizations to subscribe to network assets today then upgrade on demand, scale up or down, or return them with 60-day notification. Brocade Network Subscription plans can be structured to meet IASC guidelines for OpEx or CapEx treatment to align with financial goals. Learn more at www.nonetworkcapex.com.

Maximizing Investments

To help optimize technology investments, Brocade and its partners offer complete solutions that include professional services, technical support, and education. For more information, contact a Brocade sales partner or visit www.brocade.com.

Brocade SLX 9140-48V Specifications

Switching bandwidth (data rate, full duples) 1.8 Tapes Forwarding capacity (factor rate, full duples) 2.8 Papes Dimensions and weight 440 cm 173.2 in (Width), 444.7 cm 175 in (Pepth) 4.97cm 1.72 in (Height) 26/10/1 GbE parts 48 100/40 GbE parts 6 Power Power Index (AC) C13 Input vollage/frequency 100 to 240 Vor 48 V DC Power supply rated maximum (AC) 650W Switch power consumption DC PSU 475W, AC PSU 489W Environment With 300 SW 450°C Humidity 5% to 95% at 50°C Althide Up to 3,000m safety: -60m to 4,000m operational Shock (operational) 20 G. 11 ms. half-sine wave Vibration (operational) 12 G sine, 0.4 gme random, 5-500 Hz Airflow 34 CFM (estimated with 2 PSU, 6 fan trays) Switch heat dissipation (25°C) AC PSU 400W Accustics (25°C) 324.41 H hours Specifications 100 GbE OSPP-28 Specifications 100 GbE OSPP-28 100 GbE OSPP-28 100 GbE OSPP-28 100 GbE OSPP-28 100 GbE OSPP-28	Form factor	1U
Dimensions and weight 440 cm 173.2 in (Width), 444.7 cm 175 in (Depth) 4.37cm 1.72 in (Height) 9.00 kg 19.8 lbs 25/10/1 GbE ports 48 100/40 GbE ports 6 Power Power Inlet (AC) C13 Input veltage/frequency 100 to 240 V or 48 V DC Power supply rated maximum (AC) 650W Switch power consumption DC PSU 475W; AC PSU 489W Environment Thuridity Humidity SX to 95% at 50°C Althude Up to 3.000m safety; -60m to 4,000m operational Shock (operational) 10 sine, 0.4 gms random, 5-500 Hz Airflow 134 CFM (estimated with 2 PSU, 6 fan trays) Switch heat dissipation (25°C) AC PSU 400W Acoustic (25°C) 52dBA MTIBF (26°C) 324.414 hors Specifications * 10/1 GbE SFP*	Switching bandwidth (data rate, full duplex)	1.8 Tbps
25/10/1 GbE ports 48 100/40 GbE ports 6 Power Power Inlet (AC) C13 Input voltage/frequency 100 to 240 V or 48 V DC Power supply vated maximum (AC) 650W Switch power consumption DC PSU 475W; AC PSU 489W Environment Fundidity Hutfulde Up to 3,000m safety; -60m to 4,000m operational Shock (operational) 20 C, 11 ms, half-sine wave Vibration (operational) 19 sine, 0.4 gmrs random, 5-500 Hz Airflow 134 CFM (estimated with 2 PSU, 6 fan trays) Switch head dissipation (25°C) 32 dBA MTBF (25°C) 324,414 hours Specifications ** 10/1 GbE SFP-2** Connector options ** 10/1 GbE SFP-2** ** 100 GBC GSFP-28** ** 100 GBC GSFP-28** ** 100 GBC GSFP-28**	Forwarding capacity (data rate, full duplex)	1.2 Bpps
100/40 GbE ports 6	Dimensions and weight	
Power C13 Input voltage/frequency 100 to 240 V or 48 V DC Power supply reted maximum (AC) 650W Switch power consumption DC PSU 475W; AC PSU 489W Environment Fundational Humidity 5% to 95% at 50°C Altitude Up to 3,000m safety; -60m to 4,000m operational Shock (operational) 20 G. 11 ms, half-sine wave Vibration (operational) 10 sine, 0.4 gms random, 5-500 Hz Airflow 134 CFM (estimated with 2 PSU, 6 fan trays) Switch heat dissipation (25°C) AC PSU 400W Acoustics (25°C) 52/BBA MTBF (25°C) 324,414 hours Specifications 10/11 GBE SFP+	25/10/1 GbE ports	48
Power inlet (AC)	100/40 GbE ports	6
Input voltage/frequency 100 to 240 V or 48 V DC Power supply rated maximum (AC) 650W Switch power consumption DC PSU 475W; AC PSU 489W Environment Hurnidity S% to 95% at 50°C Altitude Up to 3,000m safety: -60m to 4,000m operational Shock (operational) 20 G, 11 ms, half-sine wave Vibration (operational) 1G sine, 0.4 gms random, 5-500 Hz Airflow 134 CFM (estimated with 2 PSU, 6 fan trays) Switch heat dissipation (25°C) AC PSU 400W Acoustics (25°C) 52dBA MTBF (25°C) 324,414 hours Specifications Connector options 10,10 GbE SFP+	Power	
Power supply rated maximum (AC) 650W Switch power consumption DC PSU 475W; AC PSU 489W Environment Humidity S% to 95% at 50°C Altitude Up to 3,000m safety; -60m to 4,000m operational Shock (operational) 20 G, 11 ms, half-sine wave Vibration (operational) 1G sine, 0.4 gms random, 5-500 Hz Airflow 134 CFM (estimated with 2 PSU, 6 fan trays) Switch heat dissipation (25°C) AC PSU 400W Acoustics (25°C) 52dBA MTBF (25°C) 324,414 hours Specifications Connector options 10,101 GBE SFP+ - 40 GBE SFP-28 - 100 GBE GSFP-28 - 100 GBE	Power inlet (AC)	C13
Switch power consumption DC PSU 475W; AC PSU 489W Environment Humidity 5% to 95% at 50°C Altitude Up to 3,000m safety; -60m to 4,000m operational Shock (operational) 20 G, 11 ms, half-sine wave Vibration (operational) 1G sine, 0.4 gms random, 5-500 Hz Airflow 134 CFM (estimated with 2 PSU, 6 fan trays) Switch heat dissipation (25°C) AC PSU 400W Acoustics (25°C) 324,414 hours Specifications Connector options 100 E OSFP+ 25 GbE SFP-28 100 GbE OSFP+ 25 GbE SFP-28 100 GbE OSFP-28 100	Input voltage/frequency	100 to 240 V or 48 V DC
Environment Humidity 5% to 95% at 50°C Altitude Up to 3,000m safety; -60m to 4,000m operational Shock (operational) 20 G, 11 ms, half-sine wave Vibration (operational) 1G sine, 0.4 gms random, 5-500 Hz Airflow 134 CFM (estimated with 2 PSU, 6 fan trays) Switch heat dissipation (25°C) AC PSU 400W Acoustics (25°C) 52dBA MTBF (25°C) 324.414 hours Specifications Connector options 10/1 GbE SFP+ 25 GbE SFP-28 100 GbE OSFP+ 25 GbE SFP-28 100 GbE OSFP-28 1	Power supply rated maximum (AC)	650W
Humidity 5% to 95% at 50°C Altitude Up to 3,000m safety; -60m to 4,000m operational Shock (operational) 20 G, 11 ms, half-sine wave Vibration (operational) 15 sine, 0.4 gms random, 5-500 Hz Airflow 134 CFM (estimated with 2 PSU, 6 fan trays) Switch heat dissipation (25°C) AC PSU 400W Acoustics (25°C) 52dBA MTBF (25°C) 324,414 hours Specifications Connector options 100/1 GbE SFP+ 40 GbE OSFP-28 100 GbE OSFP-28 100 GbE OSFP-28 25 GbE SFP-28 100 GbE OSFP-28 100 GbE OS	Switch power consumption	DC PSU 475W; AC PSU 489W
Altitude Up to 3,000m safety; -60m to 4,000m operational Shock (operational) 20 G, 11 ms, half-sine wave Vibration (operational) 1G sine, 0.4 gms random, 5-500 Hz Airflow 134 CFM (estimated with 2 PSU, 6 fan trays) Switch heat dissipation (25°C) AC PSU 400W Acoustics (25°C) 52dBA MTBF (25°C) 324.414 hours Specifications Connector options 10/1 GbE SFP+ 140 GbE QSFP+ 25 GbE SFP-28 100 GbC QSFP-28 100 GbC QSFP-28 100 GbC QSFP-28 20ut-of-band Ethernet management: 10/100/1000 Mbps RJ-45 Console management: RJ45 serial port and USB Type-C port with serial communication device class support Storage: USB port, standard-A plug For the latest information about supported optics, please visit http://brocade.com/optics. Maximum MAC addresses Up to 96K Maximum routes (In hardware) Maximum jumbo frame size 9,216 bytes	Environment	
Shock (operational) 20 G, 11 ms, half-sine wave Vibration (operational) 1G sine, 0.4 gms random, 5-500 Hz Airflow 134 CFM (estimated with 2 PSU, 6 fan trays) Switch heat dissipation (25°C) AC PSU 400W Acoustics (25°C) 52dBA MTBF (25°C) 324,414 hours Specifications Connector options 10/1 GbE SFP+ 40 GbE QSFP+ 25 GbE SFP-28 100 GbE QSFP-28 100 GbE QSFP-28 100 GbE QSFP-28 100 GbE QSFP-28 Console management: RJ45 serial port and USB Type-C port with serial communication device class support Storage: USB port, standard-A plug For the latest information about supported optics, please visit http://brocade.com/optics. Maximum MAC addresses Up to 96K Maximum routes (in hardware) Maximum jumbo frame size 9,216 bytes	Humidity	5% to 95% at 50°C
Vibration (operational) 1G sine, 0.4 gms random, 5-500 Hz Airflow 134 CFM (estimated with 2 PSU. 6 fan trays) Switch heat dissipation (25°C) AC PSU 400W Acoustics (25°C) 52dBA MTBF (25°C) 324.414 hours Specifications Connector options • 10/1 GbE SFP+	Altitude	Up to 3,000m safety; -60m to 4,000m operational
Airflow 134 CFM (estimated with 2 PSU, 6 fan trays) Switch heat dissipation (25°C) AC PSU 400W Acoustics (25°C) 52dBA MTBF (25°C) 324,414 hours Specifications Connector options	Shock (operational)	20 G, 11 ms, half-sine wave
Switch heat dissipation (25°C) AC PSU 400W Acoustics (25°C) 52dBA MTBF (25°C) 324,414 hours Specifications Connector options • 10/1 GbE SFP+ • 40 GbE OSFP+ • 25 GbE SFP-28 • 100 GbE OSFP-28 • 100 GbE OS	Vibration (operational)	1G sine, 0.4 gms random, 5-500 Hz
Acoustics (25°C) 52dBA MTBF (25°C) 324,414 hours Specifications Connector options 10/1 GbE SFP+ 40 GbE QSFP+ 25 GbE SFP-28 100 GbE QSFP-28 100 GbE QSFP-28 Cont-of-band Ethernet management: 10/100/1000 Mbps RJ-45 Console management: RJ45 serial port and USB Type-C port with serial communication device class support Storage: USB port, standard-A plug For the latest information about supported optics, please visit http://brocade.com/optics. Maximum MAC addresses Up to 96K Maximum VLANs 4,096 Maximum routes (in hardware) Maximum jumbo frame size 9,216 bytes	Airflow	134 CFM (estimated with 2 PSU, 6 fan trays)
MTBF (25°C) Specifications Connector options - 10/1 GbE SFP+ - 40 GbE QSFP+ - 25 GbE SFP-28 - 100 GbE QSFP-28 - 0 Ut-of-band Ethernet management: 10/100/1000 Mbps RJ-45 - Console management: RJ45 serial port and USB Type-C port with serial communication device class support - Storage: USB port, standard-A plug For the latest information about supported optics, please visit http://brocade.com/optics. Maximum MAC addresses Up to 96K Maximum VLANs 4,096 Maximum routes (in hardware) Maximum jumbo frame size 9,216 bytes	Switch heat dissipation (25°C)	AC PSU 400W
Specifications Connector options • 10/1 GbE SFP+ • 40 GbE QSFP+ • 25 GbE SFP-28 • 100 GbE QSFP-28 • 100 GbE QSFP-28 • Out-of-band Ethernet management: 10/100/1000 Mbps RJ-45 • Console management: RJ45 serial port and USB Type-C port with serial communication device class support • Storage: USB port, standard-A plug For the latest information about supported optics, please visit http://brocade.com/optics. Maximum MAC addresses Up to 96K Maximum VLANs 4,096 Maximum routes (in hardware) Maximum jumbo frame size 9,216 bytes	Acoustics (25°C)	52dBA
Connector options - 10/1 GbE SFP+ - 40 GbE QSFP+ - 25 GbE SFP-28 - 100 GbE OSFP-28 - Out-of-band Ethernet management: 10/100/1000 Mbps RJ-45 - Console management: RJ45 serial port and USB Type-C port with serial communication device class support - Storage: USB port, standard-A plug For the latest information about supported optics, please visit http://brocade.com/optics. Maximum MAC addresses Up to 96K Maximum routes (in hardware) Maximum jumbo frame size 9,216 bytes	MTBF (25°C)	324,414 hours
. 40 GbE OSFP+ . 25 GbE SFP-28 . 100 GbE OSFP-28 . 0ut-of-band Ethernet management: 10/100/1000 Mbps RJ-45 . Console management: RJ45 serial port and USB Type-C port with serial communication device class support . Storage: USB port, standard-A plug For the latest information about supported optics, please visit http://brocade.com/optics. Maximum MAC addresses Up to 96K Maximum VLANs 4,096 Maximum routes (in hardware) Maximum jumbo frame size 9,216 bytes	Specifications	
Maximum VLANs 4,096 Maximum routes (in hardware) Up to 80K Maximum jumbo frame size 9,216 bytes	Connector options	 40 GbE QSFP+ 25 GbE SFP-28 100 GbE QSFP-28 Out-of-band Ethernet management: 10/100/1000 Mbps RJ-45 Console management: RJ45 serial port and USB Type-C port with serial communication device class support Storage: USB port, standard-A plug
Maximum routes (in hardware) Maximum jumbo frame size 9,216 bytes	Maximum MAC addresses	Up to 96K
(in hardware) Maximum jumbo frame size 9,216 bytes	Maximum VLANs	4,096
		Up to 80K
QoS priority queues 8 per port	Maximum jumbo frame size	9,216 bytes
	QoS priority queues	8 per port

Brocade SLX 9140 Software Specifications

IEEE Compliance

Ethernet

- · IEEE 802.1D Spanning Tree Protocol
- IEEE 802.1s Multiple Spanning Tree
- IEEE 802.1w Rapid Reconfiguration of Spanning Tree Protocol
- · IEEE 802.3 Ethernet
- · IEEE 802.3ad Link Aggregation with LACP
- · IEEE 802.3ae 10G Ethernet

- IEEE 802.1Q VLAN Tagging
- IEEE 802.1p Class of Service Prioritization and Tagging
- · IEEE 802.1v VLAN Classification by Protocol and Port
- IEEE 802.1AB Link Layer Discovery Protocol (LLDP)
- IEEE 802.3x Flow Control (Pause Frames)
- IEEE 802.3ab 1000BASE-T
- IEEE 802.3z 1000BASE-X

RFC Compliance

General Protocols

- RFC 768 User Datagram Protocol (UDP)
- RFC 783 TFTP Protocol (revision 2)
- RFC 791 Internet Protocol (IP)
- RFC 792 Internet Control Message Protocol (ICMP)
- RFC 793 Transmission Control Protocol (TCP)
- RFC 826 ARP
- RFC 854 Telnet Protocol Specification
- RFC 894 A Standard for the Transmission of IP Datagram over Ethernet Networks
- RFC 959 FTP
- RFC 1027 Using ARP to Implement Transparent Subnet Gateways (Proxy ARP)
- RFC 1112 IGMP v1
- RFC 1157 Simple Network Management Protocol (SNMP) v1 and v2
- RFC 1305 Network Time Protocol (NTP) Version 3
- · RFC 1492 TACACS+
- RFC 1519 Classless Inter-Domain Routing (CIDR)
- RFC 1584 Multicast Extensions to OSPF
- · RFC 1765 OSPF Database Overflow
- · RFC 1812 Requirements for IP Version 4 Routers
- · RFC 1997 BGP Communities Attribute
- · RFC 2068 HTTP Server
- RFC 2131 Dynamic Host Configuration Protocol (DHCP)
- RFC 2154 OSPF with Digital Signatures (Password, MD-5)
- RFC 2236 IGMP v2
- RFC 2267 Network Ingress Filtering Option—Partial Support
- RFC 2328 OSPF v2
- RFC 2370 OSPF Opaque Link-State Advertisement (LSA)
- RFC 2375 IPv6 Multicast Address Assignments RFC 2385 Protection of BGP Sessions with the TCP MD5 Signature Option
- RFC 2439 BGP Route Flap Damping
- RFC 2460 Internet Protocol, Version 6 (v6) Specification (on management interface)
- RFC 2462 IPv6 Stateless Address Auto-Configuration
- RFC 2464 Transmission of IPv6 Packets over Ethernet Networks (on management interface)
- RFC 2474 Definition of the Differentiated Services Field in the IPv4 and IPv6 Headers RFC 2571 An Architecture for Describing SNMP Management Frameworks

- RFC 2545 Use of BGP-MP Extensions for IPv6
- RFC 2710 Multicast Listener Discovery (MLD) for IPv6
- RFC 2711 IPv6 Router Alert Option
- RFC 2740 OSPFv3 for IPv6
- RFC 2865 Remote Authentication Dial-In User Service (RADIUS)
- RFC 3101 The OSPF Not-So-Stubby Area (NSSA) Option
- · RFC 3137 OSPF Stub Router Advertisement
- · RFC 3176 sFlow
- RFC 3392 Capabilities Advertisement with BGPv4
- RFC 3411 An Architecture for Describing SNMP Frameworks
- RFC 3412 Message Processing and Dispatching for the SNMP
- RFC 3413 Simple Network Management Protocol (SNMP) Applications
- RFC 3587 IPv6 Global Unicast Address Format RFC 4291 IPv6 Addressing Architecture
- RFC 3623 Graceful OSPF Restart-IETF Tools
- RFC 3768 VRRP
- RFC 4271 BGPv4
- RFC 4443 ICMPv6 (replaces 2463)
- RFC 4456 BGP Route Reflection
- RFC 4510 Lightweight Directory Access Protocol (LDAP): Technical Specification Road Map
- RFC 4724 Graceful Restart Mechanism for BGP
- RFC4750 OSPFv2.MIB
- RFC 4861 IPv6 Neighbor Discovery
- RFC 4893 BGP Support for Four-Octet AS Number Space
- RFC 5082 Generalized TTL Security Mechanism (GTSM)
- RFC 5880 Bidirectional Forwarding Detection (BFD)
- RFC 5881 Bidirectional Forwarding Detection (BFD) for IPv4 and IPv6 (Single Hop)
- RFC 5882 Generic Application of Bidirectional Forwarding Detection (BFD)
- RFC 5883 Bidirectional Forwarding Detection (BFD) for Multihop Paths
- RFC 5942 IPv6 Neighbor Discovery
- RFC 7432 BGP-EVPN—Network Virtualization Using VXLAN Data Plane

do SI X 9110 Softwa

Brocade SLX	(9140 Software Specifications)	(continued)	
MIBs	 RFC 4292 IP Forwarding MIB RFC 4293 Management Information Base Protocol (IP) RFC 7331 BFD MIB RFC 3826 SNMP-USM-AES-MIB RFC 4273 BGP-4 MIB RFC 2863 The Interfaces Group MIB 	for the Internet	 RFC 4133 Entity MIB (Version 3); rmon.mib, rmon2.mib, sflow_v5.mib, bridge.mib, pbridge.mib, qbridge.mib, rstp. mib lag.mib, lldp.mib, lldp_ext_dot1.mib, lldp_ext_dot3.mib, RFC 4022 TCP MIB RFC 4113 UDP.MIB RFC4750 OSPFv2.MIB
Virtualization Supp	ort		
VXLAN RoutingVXLAN Bridging		VXLAN Tunr VXLAN Mult	
Layer 2 Switching			
 Layer 2 Access C Address Resolution Layer 2 Loop premoved MLD Snooping IGMP v1/v2 Snooping MAC Learning and 	egation Group (vLAG) spanning control Lists (ACLs) on Protocol (ARP) RFC 826 vention in an overlay environment oping ad Aging Control Protocol (LACP) IEEE 802.3ad/802.1AX	 Per-VLAN S Rapid Spann Multiple Spa STP PortFas STP Root Go Pause Frame Static MAC Go 	es 802.3x
Layer 3 Routing			
32-Way ECMPVRF Lite	Protocol (BGP4+) varding Detection (BFD) F, BGP, VRRP, static routes	BGP Peer AlIPv6 routingOSPF Type-Wire-speedBGP-EVPN	nal-Path AS dized TTL Security Mechanism (GTSM) uto Shutdown 3 LSA Filter routing for IPv4 and IPv6 using any routing protocol Control Plane Signaling RFC 7432 VXLAN Standard-based Overlay
VICIA VE GIIG VO			

Automation and Programmability

• IPv4/IPv6 dual stack

• Python	• NETCONF API
REST API with YANG data model	DHCP automatic provisioning
 gRPC Streaming protocol and API 	PyNOS libraries

· VRRP-E

High Availability

• BFD	• BGP4-GR
• OSPF3-NSR	

Brocade SLX 9140 Software Specifications (continued)

Quality of Service

- · ACL-based QoS
- · Two Lossless priority levels for QoS
- Class of Service (CoS) IEEE 802.1p
- DSCP Trust
- DSCP to Traffic Class Mutation
- · DSCP to CoS Mutation
- · DSCP to DSCP Mutation

- · Random Early Discard
- · Per-port QoS configuration
- · ACL-based Rate Limit
- · Dual-rate, three-color token bucket
- ACL-based remarking of CoS/DSCP/Precedence
- · ACL-based sFlow
- Scheduling: Strict Priority (SP), Deficit Weighted Round-Robin (DWRR)

Management and Monitoring

- 1588v2 PTP
- Zero-Touch Provisioning (ZTP)
- IPv4/IPv6 management
- · Industry-standard Command Line Interface (CLI)
- NETCONF API
- · REST API with YANG data model
- · SSH/SSHv2
- Link Layer Discovery Protocol (LLDP) IEEE 802.1AB
- · MIB II RFC 1213 MIB
- · Syslog (RASlog, AuditLog)
- · Management VRF
- Switched Port Analyzer (SPAN)
- Telnet
- SNMP v1, v2C, v3

- sFlow version 5
- · Out-of-band management
- · Remote SPAN (RSPAN)
- RMON-1, RMON-2
- NTE
- · Management Access Control Lists (ACLs)
- Role-Based Access Control (RBAC)
- · Range CLI support
- · UDLD
- · OpenStack Neutron Support
- · Python
- DHCP Option 82 Insertion
- DHCP Relay

Security

- Port-based Network Access Control 802.1X
- · RADIUS
- AAA
- TACACS+
- Secure Shell (SSHv2)
- TLS 1.1, 1.2
- · HTTP/HTTPS

- BPDU Drop
- · Lightweight Directory Access Protocol (LDAP)
- · Secure Copy Protocol
- · Control Plane Policing (CPP)
- · LDAP/AD
- · SFTP
- · Port Security

Brocade SLX 9140 Ordering Information

Part Number	Description	
BR-SLX-9140-48V-AC-F	Brocade SLX 9140-48V Switch AC with Front to Back airflow. 48×25 GbE/10 GbE/1 GbE + 6×100 GbE/40 GbE	
BR-SLX-9140-48V-DC-F	Brocade SLX 9140-48V Switch DC with Front to Back airflow 48×25 GbE/10 GbE/1 GbE + 6×100 GbE/40 GbE	
BR-SLX-9140-48V-AC-R	Brocade SLX 9140-48V Switch AC with Back to Front airflow 48×25 GbE/ 10GbE/ 1GbE + 6×100 GbE/40 GbE	
BR-SLX-9140-48V-DC-R	Brocade SLX 9140-48V Switch DC with Back to Front airflow 48×25 GbE/10 GbE/1 GbE + 6×100 GbE/40 GbE	
Upgrade Licenses		
BR-SLX-9140-ADV-LIC	Advanced License for BR-SLX-9140	

Corporate Headquarters

San Jose, CA USA T: +1-408-333-8000 info@brocade.com

57







European Headquarters

Geneva, Switzerland T: +41-22-799-56-40 emea-info@brocade.com Asia Pacific Headquarters

Singapore T: +65-6538-4700 apac-info@brocade.com

© 2016 Brocade Communications Systems, Inc. All Rights Reserved. 12/16 GA-DS-6316-00

Brocade, Brocade Assurance, the B-wing symbol, ClearLink, DCX, Fabric OS, HyperEdge, ICX, MLX, MyBrocade, OpenScript, VCS, VDX, Vplane, and Vyatta are registered trademarks, and Fabric Vision is a trademark of Brocade Communications Systems, Inc., in the United States and/or in other countries. Other brands, products, or service names mentioned may be trademarks of others.

Notice: This document is for informational purposes only and does not set forth any warranty, expressed or implied, concerning any equipment, equipment feature, or service offered or to be offered by Brocade. Brocade reserves the right to make changes to this document at any time, without notice, and assumes no responsibility for its use. This informational document describes features that may not be currently available. Contact a Brocade sales office for information on feature and product availability. Export of technical data contained in this document may require an export license from the United States government.

